Template periodic disclosure for the financial products referred to in Article 8, paragraphs 1, 2 and 2a, of Regulation (EU) 2019/2088 and Article 6, first paragraph, of Regulation (EU) 2020/852

Product name: Threadneedle (Lux) Pan European Smaller Companies

Legal entity identifier: 549300FG0S32L53EKJ87

Environmental and/or social characteristics

Did this financial product have a sustainable investment objective? [tick and fill in as relevant, the percentage figure represents sustainable investments] Yes No It made **sustainable** It promoted Environmental/Social (E/S) characteristics and investments with an while it did not have as its objective a environmental objective: % sustainable investment, it had a proportion of in economic activities that % of sustainable investments qualify as environmentally sustainable under the EU with an environmental objective in economic activities that qualify as environmentally Taxonomy sustainable under the EU Taxonomy in economic activities that do with an environmental objective in not qualify as environmentally economic activities that do not qualify as sustainable under the EU environmentally sustainable under the EU Taxonomy Taxonomy with a social objective It made sustainable investments It promoted E/S characteristics, but **did not** make any sustainable investments with a social objective: ____%

To what extent were the environmental and/or social characteristics promoted by this financial product met?

Sustainability indicators measure how the environmental or social characteristics promoted by the financial product are attained.

Sustainable investment means

an investment in an economic activity that contributes to an environmental or

social objective,

provided that the

investment does not significantly harm

any environmental or

social objective and

that the investee

companies follow

good governance

The **EU Taxonomy** is

system laid down in

establishing a list of

economic activities. That Regulation

does not include a

list of socially

sustainable
economic activities.
Sustainable
investments with an
environmental
objective might be
aligned with the
Taxonomy or not.

environmentally sustainable

a classification

Regulation (EU)

2020/852,

practices.

The financial product promoted environmental and social characteristics by integrating the following responsible investment measures into the investment decision-making process:

Comparing favourably with the index on material ESG criteria, measured by the Columbia Threadneedle ESG Materiality Rating model, over 12 month rolling periods.

- Maintaining at least 50% of the Portfolio holdings in companies rated 1-3 on the Columbia Threadneedle ESG Materiality Rating. Where necessary, by assessing companies that are not covered by the ESG Materiality Rating Model using fundamental research, or by engaging with companies that have a low ESG Materiality rating for improvement, in order to achieve this 50% minimum commitment.
- Excluding companies in breach of accepted international standards and principles, such as the United Nations Global Compact and the United Nations Guiding Principles on Business and Human Rights.
- Excluding companies with involvement in controversial weapons, in line with the Columbia Threadneedle Controversial Weapons Policy, and companies with direct involvement in nuclear weapons.
- To support the promotion of environmental and social characteristics, engaging with companies with a view to influence management teams to improve their practices, for example on issues relating to carbon emissions.

How did the sustainability indicators perform?

The financial product has the following sustainability indicators:

- The primary indicator is the positive weighted average ESG Materiality rating of the Portfolio versus the EMIX Smaller Europe (inc UK) Index, assessed over rolling 12-month periods. The positive ESG Materiality rating versus the index was monitored on a daily basis by our compliance systems. The portfolio maintained a better ESG Materiality rating than the benchmark throughout the period.
 - On 31 March 2023 the portfolio rating was 2.76 and the benchmark rating was 2.97 (on a scale of 1-5, where lower is better).
- We invest at least 50% of the Portfolio in companies that have a strong ESG Materiality Rating. Where necessary, we may assess companies that are not covered by the ESG Materiality Rating Model using fundamental research, or by engaging with companies that have a low ESG Materiality rating for improvement, in order to achieve this 50% minimum commitment. The financial product maintained over 50% of its holdings in companies rated 1-3 over the period.
- We excluded companies that we determined were in breach of accepted international standards, for example the UN Global Compact Principals. The exclusion policy was adhered to with the application of strict pre-trade restrictions and was monitored on an ongoing hasis
- We also adhered to our Controversial Weapons Policy and excluded companies with direct involvement in nuclear weapons.

As these indicators form the basis of the environmental and/or social characteristics promoted by the financial product, they are also the binding elements of Portfolio's ESG strategy.

...and compared to previous periods?

We will provide a comparison of the sustainability indictors to a previous period in the next report.

What were the objectives of the sustainable investments that the financial product partially made and how did the sustainable investment contribute to such objectives?

Not applicable – the financial product does not make a commitment to invest in sustainable investments.

How did the sustainable investments that the financial product partially made not cause significant harm to any environmental or social sustainable investment objective?

Not applicable – the financial product does not make a commitment to invest in sustainable investments.

— How were the indicators for adverse impacts on sustainability factors taken into account?

Not applicable – the financial product does not make a commitment to invest in sustainable investments.

— Were sustainable investments aligned with the OECD Guidelines for Multinational Enterprises and the UN Guiding Principles on Business and Human Rights? Details:

Not applicable – the financial product does not make a commitment to invest in sustainable nyestments.

The EU Taxonomy sets out a "do not significant harm" principle by which Taxonomy-aligned investments should not significantly harm EU Taxonomy objectives and is accompanied by specific Union criteria.

The "do no significant harm" principle applies only to those investments underlying the financial product that take into account the EU criteria for environmentally sustainable economic activities. The investments underlying the remaining portion of this financial product do not take into account the EU criteria for environmentally sustainable economic activities.

Any other sustainable investments must also not significantly harm any environmental or social objectives.

Principal adverse impacts are the most significant negative impacts of investment decisions on sustainability factors relating to environmental, social and employee matters, respect for human rights, anticorruption and antibribery matters.



How did this financial product consider principal adverse impacts on sustainability factors?

Not applicable – the financial product does not make a commitment to consider the principal adverse impacts of investment decisions on sustainability factors.



What were the top investments of this financial product?

The list includes the investments constituting the greatest proportion of investments of the financial product during the reference period.

Largest investments	Sector	Average weight	Country
SIG GROUP N AG	Materials	2.60%	Switzerland
CVS GROUP PLC	Health Care	2.50%	United Kingdom
CTS EVENTIM AG	Communication Services	2.41%	Germany
WATCHES OF SWITZERLAND GROUP PLC	Consumer Discretionary	2.20%	United Kingdom
EUROFINS SCIENTIFIC	Health Care	2.09%	Luxembourg
FINECOBANK BANCA FINECO	Financials	2.08%	Italy
GENUS PLC	Health Care	2.06%	United Kingdom
AVANZA BANK HOLDING	Financials	2.05%	Sweden
ST.JAMES PLACE PLC	Financials	2.04%	United Kingdom
HOWDEN JOINERY GROUP PLC	Industrials	2.01%	United Kingdom
BIG YELLOW GROUP PLC	Real Estate	2.00%	United Kingdom
COMPUGROUP MEDICAL N	Health Care	1.97%	Germany
BELIMO N AG	Industrials	1.96%	Switzerland
FLUIDRA SA	Industrials	1.94%	Spain
ASM INTERNATIONAL NV	Information Technology	1.88%	Netherlands



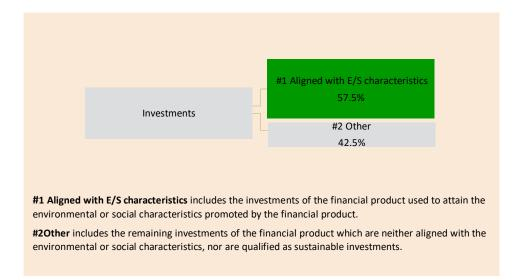
What was the proportion of sustainability-related investments?

What was the asset allocation?

Asset allocation describes the share of investments in specific assets.

57.5% of the financial product was invested in companies with an ESG Materiality rating of 1-3 and so were aligned with E/S characteristics.

42.5% of the financial product was invested in: (1) companies with an ESG Materiality rating of 4 or 5 and so were not aligned with E/S characteristics, and (2) companies not covered by the ESG Materiality model, and (3) cash and derivatives.



In which economic sectors were the investments made?

Sector	Average weight
Industrials	20.71%
Health Care	18.02%
Information Technology	14.10%
Financials	12.31%
Consumer Discretionary	10.49%
Materials	9.52%
Communication Services	8.19%
Consumer Staples	3.38%
Real Estate	2.65%
Energy	0.08%
Cash	0.56%



To what extent were the sustainable investments with an environmental objective aligned with the EU Taxonomy?

The fund does not have a commitment to align with the EU criteria for environmentally sustainable economic activities as defined by the EU Taxonomy Regulation.

To comply with the EU Taxonomy, the criteria for fossil gas include limitations on emissions and switching to fully renewable power or low-carbon fuels by the end of 2035. For nuclear energy, the criteria include comprehensive safety and waste management rules.

Enabling
activities directly
enable other
activities to make
a substantial
contribution to
an environmental
objective.

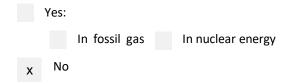
Transitional activities are activities for which low-carbon alternatives are not yet available and among others have greenhouse gas emission levels corresponding to the best performance.

Taxonomy-aligned activities are expressed as a share of:

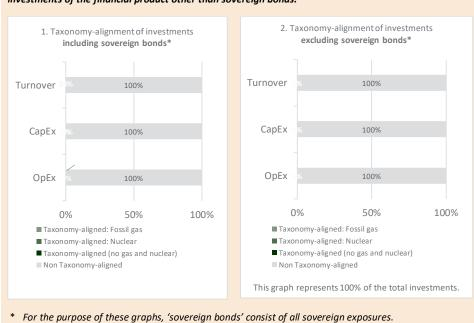
- turnover
 reflecting the
 share of revenue
 from green
 activities of
 investee
 companies.
- expenditure
 (CapEx) showing
 the green
 investments
 made by
 investee
 companies, e.g.
 for a transition
 to a green
 economy.
- operational expenditure (OpEx) reflecting green operational activities of investee companies.

Based on reliable data that has been made available to date, the fund is reporting 0% of its investments are in economic activities that qualify as environmentally sustainable under the EU Taxonomy Regulation.

Did the financial product invest in fossil gas and/or nuclear energy related activities complying with the EU Taxonomy¹?



The graphs below show in green the percentage of investments that were aligned with the EU Taxonomy. As there is no appropriate methodology to determine the taxonomy-alignment of sovereign bonds*, the first graph shows the Taxonomy alignment in relation to all the investments of the financial product including sovereign bonds, while the second graph shows the Taxonomy alignment only in relation to the investments of the financial product other than sovereign bonds.



What was the share of investments made in transitional and enabling activities?

0% of the investments made by the fund are in transitional and enabling activities as defined by the EU Taxonomy Regulation.

¹ Fossil gas and/or nuclear related activities will only comply with the EU Taxonomy where they contribute to limiting climate change ("climate change mitigation") and do not significantly harm any EU Taxonomy objective see explanatory note in the left hand margin. The full criteria for fossil gas and nuclear energy economic activities that comply with the EU Taxonomy are laid down in Commission Delegated Regulation (EU) 2022/1214.

How did the percentage of investments that were aligned with the EU Taxonomy compare with previous reference periods?

Based on reliable data that has been made available to date, the fund is reporting 0% of its investments are in economic activities that qualify as environmentally sustainable under the EU Taxonomy Regulation. The fund is yet to report any alignment to the EU Taxonomy Regulation.



What was the share of sustainable investments with an environmental objective not aligned with the EU Taxonomy?

Not applicable - the fund does not have a commitment to invest in sustainable investments with an environmental objective not aligned with the EU Taxonomy Regulation.



sustainable

environmental objective that **do not take into**

investments with an

account the criteria for environmentally sustainable

economic activities

under Regulation (EU) 2020/852.

What was the share of socially sustainable investments?

Not applicable - the fund does not have a commitment to invest in sustainable investments with a social objective



What investments were included under "other", what was their purpose and were there any minimum environmental or social safeguards?

Holdings classified as "other" include (i) ancillary liquid assets (i.e. bank deposit at sight) which are held for the purposes of liquidity management; (ii) bank deposits, money market instruments or money market funds held for treasury purposes; (iii) derivatives for hedging purposes; (iv) companies with an ESG Materiality rating of 4 or 5; or (v) companies not covered by the ESG Materiality model.

These investments are not used to meet the environmental and social characteristics of the Portfolio. The purpose of these securities is to provide a diversified portfolio that can achieve the financial objective.

Minimum environmental or social safeguards are ensured by applying the exclusion screening to all holdings in investee companies. For cash positions and derivatives, ESG considerations are integrated into the counterparty risk assessment.



What actions have been taken to meet the environmental and/or social characteristics during the reference period?

We engaged with companies, aiming to influence their approach to ESG risks and ESG practices.

For example, over the period we engaged with ASM International to discuss governance and the incorporation of ESG metrics into executive remuneration. This will provide accountability for leadership. Following our engagement, the company agreed to implement this. Additionally, following engagements in 2022, the company has improved workplace diversity and set future gender hiring targets. Lastly, the company has set emissions target in line with the global 1.5C pathway.



How did this financial product perform compared to the reference benchmark?

Not applicable - the financial product does not have a designated reference benchmark that is used to measure whether it attains the environmental and/or social characteristics that the Portfolio promotes.

How does the reference benchmark differ from a broad market index?

Not applicable - the financial product does not have a designated reference benchmark that is used to measure whether it attains the environmental and/or social characteristics that the Portfolio promotes.

How did this financial product perform with regard to the sustainability indicators to determine the alignment of the reference benchmark with the environmental or social characteristics promoted?

Not applicable - the financial product does not have a designated reference benchmark that is used to measure whether it attains the environmental and/or social characteristics that the Portfolio promotes.

How did this financial product perform compared with the reference benchmark?

Not applicable - the financial product does not have a designated reference benchmark that is used to measure whether it attains the environmental and/or social characteristics that the Portfolio promotes.

How did this financial product perform compared with the broad market index?`

Over the period, the financial product maintained a superior ESG profile to the EMIX Smaller Europe (inc UK) Index, as measured by the Columbia Threadneedle Investments ESG Materiality Rating model.

Reference benchmarks are indexes to measure whether the financial product attains the environmental or social characteristics that they promote.