Periodic disclosure for the financial products referred to in Article 8, paragraphs 1, 2 and 2a, of Regulation (EU) 2019/2088 and Article 6, first paragraph, of Regulation (EU) 2020/852

Product Name: AXA WORLD FUNDS - GLOBAL REAL ESTATE


Entity LEI: 213800RDYM8R86GJH846

Environmental and/or social characteristics

Did this financial product have a sustainable investment objective?

Sustainable investment means an investment in an economic activity that contributes to an environmental or social objective, provided that the investment does not significantly harm any environmental or social objective and that the investee companies follow good governance practices.

The EU Taxonomy is a classification system laid down in Regulation (EU) 2020/852, establishing a list of environmentally sustainable economic activities. That Regulation does not include a list of socially sustainable economic activities. Sustainable investments with an environmental objective might be aligned with the Taxonomy or not.





To what extent were the environmental and/or social characteristics promoted by this financial product met?

The Financial Product has met the environmental and social characteristics promoted for the reference period by investing in companies considering their:

ESG Score

The Financial Product has also promoted other specific environmental and social characteristics, mainly:

- Preservation of climate with exclusion policies on coal and oil sand activities
- Protection of ecosystem and prevention of deforestation
- Better health with exclusion on tobacco
- Labor rights, society and human rights, business ethics, anti-corruption with exclusion on companies in violation of international norms and standards such as the United Nations Global Compact Principles, International Labor Organization's (ILO) Conventions or the OECD quidelines for Multinational Enterprises AXA IM sectorial exclusions and ESG standards have been applied bindingly at all times during the reference period.

The Financial Product has not designated an ESG Benchmark to promote environmental or social characteristics.

How did the sustainability indicators perform?

During the reference the period, the attainment of the environmental and social characteristics promoted by the Financial Product has been measured with the sustainability indicators mentioned above:

The Financial Product has outperformed its ESG Score compared to during the reference period.

Sustainability KPI Name	Value	Benchmark	Coverage
ESG Score	6.35 Score over max 10	5.65 Score over max 10	98.41%

... And compared to previous periods?

Not applicable.

What were the objectives of the sustainable investments that the financial product partially made and how did the sustainable investment contribute to such objective?

The Financial product did not make any sustainable investments during the reference period.

The Financial Product did not take into consideration the criteria of the EU Taxonomy environmental objectives.

How did the sustainable investments that the financial product partially made not cause significant harm to any environmental or social sustainable investment objective?

The Financial product did not make any sustainable investments during the reference period.

----- How were the indicators for adverse impacts on sustainability factors taken into account?

The Financial product did not make any sustainable investments during the reference period.

The Financial Product is also taking into account the environmental optional indicator PAI 6 'Water usage and recycling' and the social optional indicator PAI 15 'Lack of anti-corruption and anti-bribery policies'.

Please note that, despite our commitment in the precontractual SFDR annex to publish these indicators in our periodic reporting SFDR annex, SFDR Level 2 requirements – such as the integration of PAI indicators in the investment process – only entered into force on 01/01/2023, after this report's reference period. Therefore, PAI indicators will start being disclosed in the periodic reporting SFDR annex relative to the reference period in which SFDR Level 2 requirements entered into application.

----Were sustainable investments aligned with the OECD Guidelines for Multinational Enterprises and the UN Guiding Principles on Business and Human Rights? Details:

The Financial product did not make any sustainable investments during the reference period.



How did this financial product consider principal adverse impacts on sustainability factors?

Principal adverse impacts are the most significant negative impacts of investment decisions on sustainability factors relating to environmental, social and employee matters, respect for human rights, anti-corruption and anti-bribery matters. The Financial Product took into consideration the following Principal Adverse Impact indicators applying the following exclusion policies and stewardship policies :

Relevant AXA IM policies	PAI indicator	Units	Measurement
Climate Risk policy Ecosystem protection &	PAI 1: Green House Gas (GHG) emissions (scope 1, 2 & 3 starting 01/2023)		
Deforestation policy		NALL'S LOUIS	
Climate Risk policy		Metric tonnes of carbon	
Ecosystem protection & Deforestation policy	PAI 2: Carbon Footprint	dioxide equivalents per million euro or dollar invested (tCO2e/M€ or tCO2e/M\$)	
Climate Risk policy		Metric tonnes	
Ecosystem protection & Deforestation policy	PAI 3: GHG intensity of investee companies	per eur million revenue	
Climate Risk policy	PAI 4: Exposure to companies active in the fossil fuel sector	% of investments	
Climate Risk policy (engagement only)	PAI 5: Share of non-renewable energy consumption and production	% of total energy sources	
Ecosystem protection & Deforestation policy	PAI 7: activities negatively affecting biodiversity sensitive area	% of investments	
ESG standard policy / violation of international norms and standards	PAI 10: Violation of UN global compact principles & OECD guidelines for Multinational Enterprises	% of investments	
Voting and Engagement policy with systematic voting criteria linked with board gender diversity	PAI 13: Board Gender diversity	Expressed as a percentage of all board members	
Controversial weapons policy	PAI 14: Exposure to controversial weapons	% of investments	

Please note that, despite our commitment in the precontractual SFDR annex to publish these indicators in our periodic reporting SFDR annex, SFDR Level 2 requirements – such as the integration of PAI indicators in the investment process – only entered into force on 01/01/2023, after this report's reference period. Therefore, PAI indicators will start being disclosed in the periodic reporting SFDR annex relative to the reference period in which SFDR Level 2 requirements entered into application.

What were the top investments of this financial product?

The top investments of the Financial Product are detailed below:

The list includes the investments constituting the greatest proportion of investments of the financial product during the reference period which is: 2022-12-30

Top investments	Sector	Proportion	Country
PROLOGIS INC XNYS USD	Renting and operating of own or leased real estate	9.51%	US
EQUINIX INC XNGS USD	Renting and operating of own or leased real estate	4.46%	US

			1
AVALONBAY COMMUNITIES INC XNYS USD	Renting and operating of own or leased real estate	4.11%	US
LINK REIT XHKG HKD	Renting and operating of own or leased real estate	3.59%	НК
ALEXANDRIA REAL ESTATE EQUIT XNYS USD	Renting and operating of own or leased real estate	3.58%	US
AMERICAN HOMES 4 RENT- A XNYS USD	Trusts, funds and similar financial entities	3.42%	US
GOODMAN GROUP XASX AUD	Renting and operating of own or leased real estate	3.04%	AU
HEALTHPEAK PROPERTIES INC XNYS USD	Renting and operating of own or leased real estate	2.87%	US
WELLTOWER INC XNYS USD	Renting and operating of own or leased real estate	2.83%	US
AXA IM EURO LIQUIDITY SRI Capitalisation EUR pf	Trusts, funds and similar financial entities	2.8%	FR
CAPITALAND INVESTMENT LTD/SI XSES SGD	Activities of holding companies	2.78%	SG
KIMCO REALTY CORP XNYS USD	Renting and operating of own or leased real estate	2.74%	US
REALTY INCOME CORP XNYS USD	Renting and operating of own or leased real estate	2.72%	US
AMERICOLD REALTY TRUST INC XNYS USD	Renting and operating of own or leased real estate	2.71%	US
SIMON PROPERTY GROUP INC XNYS USD	Renting and operating of own or leased real estate	2.53%	US

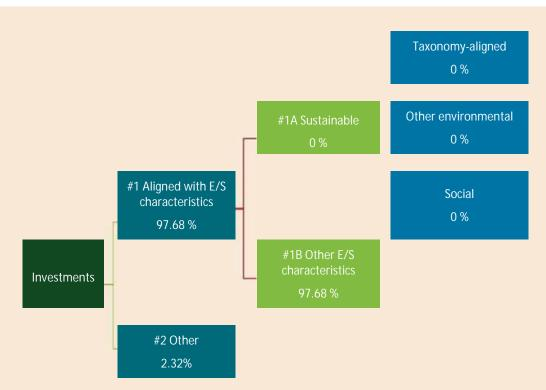
The portfolio proportions of investments hereabove presented were measured on 30/12/2022 and may not be representative of the reference period.



What was the proportion of sustainability-related investments?

What was the asset allocation?

Asset allocation describes the share of investments in specific assets.



#1 Aligned with E/S characteristics includes the investments of the financial product used to attain the environmental or social characteristics promoted by the financial product.

#2 Other includes the remaining investments of the financial product which are neither aligned with the environmental or social characteristics, nor are qualified as sustainable investments.

The category **#1 Aligned with E/S characteristics** covers:

- The sub-category #1A Sustainable covers environmentally and socially sustainable investments.
- The sub-category **#1B Other E/S characteristics** covers investments aligned with the environmental or social characteristics that do not qualify as sustainable investments.

The actual asset allocation has been reported based on the assets weighted average at the end of the reference period. Depending on the potential usage of derivatives within this product's investment strategy, the expected exposure detailed below could be subject to variability as the portfolio's NAV may be impacted by the Mark to Market of derivatives. For more details on the potential usage of derivatives by this product, please refer to its precontractual documents and its investment strategy described within.

In which economic sectors were the investments made?

Financial product's investments were made in the economic sectors detailed below:

Top sector	Proportion	
Renting and operating of own or leased real estate	90.26%	
Trusts, funds and similar financial entities	6.22%	
Activities of holding companies	2.78%	
Computer programming, consultancy and related activities	0.52%	
Real estate activities	0.22%	



To what extent were the sustainable investments with an environmental objective aligned with the EU Taxonomy?

Does the financial product invest in fossil gas and/or nuclear energy related activities that comply with the EU Taxonomyn?

□Yes

□ In fossil gas □ In nuclear energy

⊠_{No}

The Financial Product did not take into consideration the criteria of the EU Taxonomy environmental objectives. The Financial Product did not consider the 'do not significant harm criteria' of the EU Taxonomy.

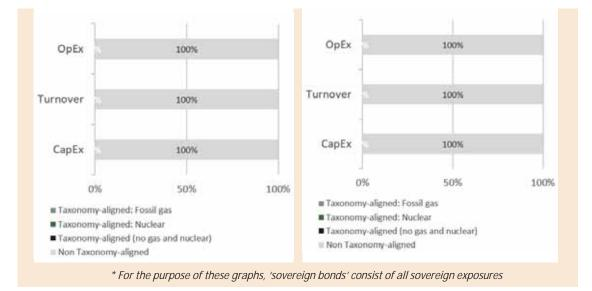
Taxonomy-aligned activities are expressed as a share of: - turnover reflecting the share of revenue from green activities of investee companies. - capital expenditure (CapEx) showing the green investments made by investee companies, e.g for a transition to a green economy. - operational expenditure (OpEx) reflecting the green

operational activities of investee companies.

The two graphs below show in green the minimum percentage of investments that are aligned with the EU Taxonomy. As there is no appropriate methodology to determine the Taxonomy-alignment of sovereign bonds^{*}, the first graph shows the Taxonomy alignment in relation to all the investments of the financial product including sovereign bonds, while the second graph shows the Taxonomy alignment only in relation to the investments of the financial product other than sovereign bonds.

1. Taxonomy-alignment of investments including sovereign bonds* 2. Taxonomy-alignment of investments excluding sovereign bonds*

¹ Fossil gas and/or nuclear related activities will only comply with the EU Taxonomy where they contribute to limiting climate change ("climate change mitigation") and do not significantly harm any EU Taxonomy objectives -see explanatory note in the left hand margin. The full criteria for fossil gas and nuclear energy economic activities that comply with the EU Taxonomy are laid down in Commission Delegated Regulation (EU) 2022/1214.



What was the share of investments made in transitional and enabling activities?

The Financial Product did not take into consideration the criteria of the EU Taxonomy environmental objectives. The financial Product did not consider the "do not significantly harm" criteria of the EU Taxonomy.

How did the percentage of investments that were aligned with the EU Taxonomy compare with previous reference periods?

Not applicable.

are not yet available and among others have greenhouse gas emission levels corresponding to the best performance.

Transitional activities are activities for which low-carbon alternatives

To comply with the EU Taxonomy, the criteria

for fossil gas include

and switching to fully renewable power or low-carbon fuels by the

end of 2035. For

rules.

objective.

nuclear energy, the criteria include

Enabling activities directly enable other activities to make a substantial contribution to an environmental

comprehensive safety and waste management

limitations on emissions

are sustainable investments with an environmental objective that do not take into account the criteria for environmentally sustainable economic activities under Regulation (EU) 2020/852. What was the share of sustainable investments with an environmental objective not aligned with the EU taxonomy?

Not applicable.



What was the share of socially sustainable investments?

Not applicable.



What investments were included under "other", what was their purpose and were there any minimum environmental or social safeguards?

The remaining "Other" investments represented 2.32% of the Financial Product's Net Asset Value.

The "other" assets may have consisted in, as defined in the precontractual annex:

- cash and cash equivalent investments being bank deposit, eligible money market instruments and money market funds used for managing the liquidity of the Financial Product and
- other instruments eligible to the Financial Product and that do not meet the Environmental and/or Social criteria
 described in this appendix. Such assets may be equity related instruments, derivatives investments and
 investment collective schemes that do not promote environmental or social characteristics and that are used to
 attain the financial objective of the Financial Product and/or for diversification and/or hedging purposes.

Environmental or social safeguards are applied and assessed on all "other" assets except on (i) non single name derivatives, (ii) on UCITS and/or UCIs managed by other management company and (iii) on cash and cash equivalent investments described above.



What actions have been taken to meet the environmental and/or social characteristics during the reference period?

In 2022, the Financial Product reinforced exclusion policies applied with new exclusions related to unconventional oil and gas, mainly (i) oil sands leading to the exclusion of companies for which oil sands represents more than 5% of global oil sands production, (ii) Shale/ Fracking excluding players that produce less than 100kboepd with more than 30% of their total production derived from fracking, and (ii) Arctic with divestment from companies deriving more than 10% of their production from Artic Monitoring and Assessment Programme (AMAP) region or representing more than 5% of the total global Arctic production. More details on those enrichments are available under the following link: https://www.axa-im.com/our-policies-and-reports

How did this financial product perform compared to the reference benchmark?

Not applicable.

Reference benchmarks are indexes to measure whether the financial product attains the environmental or social characteristics that they promote.