
Sustainability-Related Disclosures

Product name: Asia Ex-Japan Equity Portfolio Legal entity identifier: 5493000X8WIUONC9A180

Environmental and/or social characteristics

Sustainable investment means an investment in an economic activity that contributes to an environmental or social objective, provided that the investment does not significantly harm any environmental or social objective and that the investee companies follow good Governance practices.

The EU Taxonomy is a classification system laid down in Regulation (EU) 2020/852, establishing a list of environmentally sustainable economic activities. That Regulation does not lay down a list of socially sustainable economic activities. Sustainable investments with an environmental objective might be aligned with the Taxonomy or not.





To what extent were the environmental and/or social characteristics promoted by this financial product met?

Sustainability indicators measure how the environmental or social characteristics promoted by the financial product are attained. The environmental and/or social characteristics ("E/S Characteristics") promoted by the Portfolio included:

- ESG Integration: AB used fundamental research, including the consideration of ESG Factors, to assess target issuers.
- Engagement: AB encouraged companies to undertake actions that may promote better outcomes for environmental and social objectives as well as benefits to financial outcomes of the issuer and/or the Portfolio.
- Exclusions: The Portfolio was in compliance with the exclusions mentioned in the prospectus.

More information on these characteristics can be found in AB's Sustainability-Related Disclosures www.alliancebernstein.com/go/EQ8webdisclosures and more information on the AB Stewardship Approach can be found at www.alliancebernstein.com/go/ABGlobalStewardship

• How did the sustainability indicators perform?

AB measures the attainment of E/S Characteristics promoted through various quantitative and qualitative methodologies including the measurement of documented ESG research, engagement, and relevant investment exclusions, subject to satisfactory data and data sourcing.

In the year to 31 August 2023, 85 % of the securities held by the Portfolio was deemed to promote E/S Characteristics through documented ESG research and engagement on environmental and social issues. Specifically, in the year to 31 August 2023, there were 128 ESG engagement entries with 99 distinct companies held in the Portfolio. For these engagements, there were 90 discussions of environmental issues, and 69 discussions of social issues (for the avoidance of doubt, an engagement entry may include discussions on multiple topics). The most frequently discussed E/S issues were Carbon Emissions, Net Zero, Employee Health & Safety, Diversity & Inclusion & Opportunities in Clean Tech.

AB has monitored the compliance with the exclusions listed in the prospectus and confirms they were met.

...and compared to previous periods?

N/A



How did this financial product consider principal adverse impacts on sustainability factors?

Principal adverse impacts are the most significant negative impacts of investment decisions on sustainability factors relating to environmental, social and employee matters, respect for human rights, anticorruption and antibribery matters.

The Portfolio considered the following PAIs:

- Violations of UN Global Compact principles and Organisation for Economic Cooperation and Development (OECD) Guidelines for Multinational Enterprises (#10)
- Lack of processes and compliance mechanisms to monitor compliance with UN Global Compact principles and OECD Guidelines for Multinational Enterprises (#11)
- Exposure to controversial weapons (#14)

For PAIs 10 and 11, AB monitored for breaches of the UN Global Compact principles for securities held by the Portfolio. As at 31 August 2023, 6% of the securities held by the Portfolio were in violation of the UN Global Compact principles and Organisation for Economic Cooperation and Development (OECD) Guidelines for Multinational Enterprises. Over the same time period, 61% of the Portfolio had a lack of processes and compliance mechanisms to monitor compliance with UN Global Compact principles and OECD Guidelines for Multinational Enterprises (this percentage also includes securities that have no data on these processes). For PAI 14, the Portfolio excluded controversial weapons. As at 31 August 2023, 0% of the securities held by the Portfolio had exposure to controversial weapons.



What were the top investments of this financial product?

The list includes the investments constituting the greatest proportion of investments of the financial product during the reference period which is: September 1, 2022 to August 31, 2023

Largest investments	Sector	% Assets	Country
Taiwan Semiconductor Manufacturing	Information Technology	6.84	Taiwan
Alibaba Group Holding	Consumer Discretionary	6.6	Cayman Islands
Samsung Electronics	Information Technology	6.57	South Korea
SK Hynix, Inc.	Information Technology	4.69	South Korea
KB Financial Group, Inc.	Financials	4.05	South Korea
Maruti Suzuki India Ltd.	Consumer Discretionary	3.37	India
BOE Technology Group	Information Technology	3.21	China
PetroChina Co., Ltd.	Energy	3.06	China
Ping An Insurance Group of China	Financials	2.93	China
Zijin Mining Group	Materials	2.72	China
State Bank of India	Financials	2.46	India
Kunlun Energy Co., Ltd.	Utilities	2.22	Bermuda
Hana Financial Group	Financials	2.15	South Korea
United Microelectronics	Information Technology	2.15	Taiwan
GAIL India Ltd.	Utilities	2.08	India

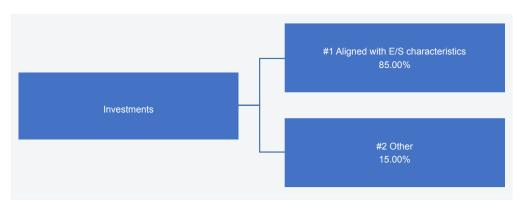


What was the proportion of sustainability-related investments?

Asset allocation describes the share of investments in specific assets.

What was the asset allocation?

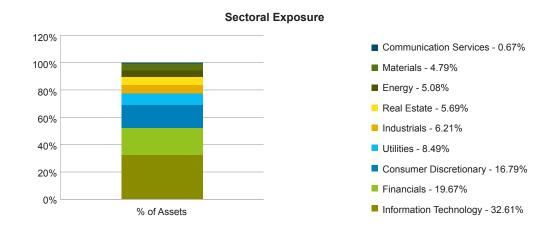
#1 Aligned with E/S characteristics: 85% #2 Other: 15%



#1 Aligned with E/S characteristics includes the investments of the financial product used to attain the environmental or social characteristics promoted by the financial product.

#2 Other includes the remaining investments of the financial product which are neither aligned with the environmental or social characteristics, nor are qualified as sustainable investments.

In which economic sectors were the investments made?





To what extent were the sustainable investments with an environmental objective aligned with the EU Taxonomy?

Did the financial product invest in fossil gas and/or nuclear energy related activities complying with the EU Taxonomy?

☐ Yes:

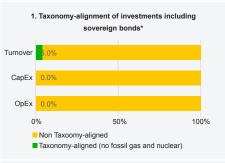
☐ In fossil gas ☐ In nuclear energy

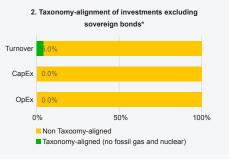
ØΝ

As of the date of this report, there is currently no data to measure whether the Portfolio has invested in fossil gas and/or nuclear energy related activities that comply with the EU taxonomy. It may, as a result of the implementation of its specific investment strategy, hold investments having a marginal exposure to such activities but until there is external vendor data enabling measurement of such exposure, the Portfolio does not commit to any minimum exposure.

To comply with the EU Taxonomy, the criteria for fossil gas include limitations on emissions and switching to renewable power or low-carbon fuels by the end of 2035. For nuclear energy, the criteria include comprehensive safety and waste management rules.

The graphs below show in green the percentage of investments that were aligned with the EU Taxonomy. As there is no appropriate methodology to determine the Taxonomy-alignment of sovereign bonds*, the first graph shows the Taxonomy-alignment in relation to all the investments of the financial product including sovereign bonds, while the second graph shows the Taxonomy-alignment only in relation to the investments of the financial product other than sovereign bonds.





* For the purpose of these graphs, 'sovereign bonds' consist of all sovereign exposures

Taxonomy-aligned activities are expressed as a share of:

- turnover reflects the "greenness" of investee companies today.
 capital expenditure
- capital expenditure (CapEx) shows the green investments made by investee companies, relevant for a transition to
- a green economy.
 operational
- **expenditure** (OpEx) reflects the green operational activities of investee companies.

Enabling activities

directly enable other activities to make a substantial contribution to an environmental objective.

Transitional activities are

activities for which lowcarbon alternatives are not yet available and among others have greenhouse gas emission levels corresponding to the best performance. As of the data of this report, for Taxonomy alignment indicators Capex and Opex, AB does not have access to suitable data to accurately report on those indicators.

What was the share of investments made in transitional and enabling activities?

As of the data of this report, AB does not have access to suitable data to accurately report on transitional and enabling activities.

• How did the percentage of investments that were aligned with the EU Taxonomy compare with previous reference periods?

N/A



What was the share of sustainable investments with an environmental objective not aligned with the EU Taxonomy?

N/A



are sustainable investments with an environmental objective that do not take into account the criteria for environmentally sustainable economic activities under Regulation (EU) 2020/852.



What was the share of socially sustainable investments?

N/A



What investments were included under "other", what was their purpose and were there any minimum environmental or social safeguards?

This included

- Securities that AB believed could be held by the Portfolio in order to achieve its investment objective but were not deemed to promote E/S Characteristics, subject to satisfaction of AB's Good Governance Policy.
- Cash and cash-equivalents held as liquidity, risk management purposes, or collateral management purposes.
- Derivatives used for the purposes outlined in the Prospectus.

For these assets, there were no minimum environmental or social safeguards.



What actions have been taken to meet the environmental and/or social characteristics during the reference period?

The Portfolio promoted E/S Characteristics by holding securities that AB believed promoted E/S Characteristics. A security was be deemed to promote one or more E/S Characteristics if the following binding elements were satisfied:

- Documented ESG integration via evidenced ESG research and Engagements. As of 31 August 2023, 89% of the Portfolio met this criteria.
- During the reference period, as applicable, all issuers of securities were compliant with AB's Good Governance Policy.
- The Portfolio's investment exclusions were all met.



How did this financial product perform compared to the reference benchmark?

Reference benchmarks are indexes to measure whether the financial product attains the environmental or social characteristics that they promote. The Portfolio did not use a designated reference benchmark for measuring sustainability or determining E/S Characteristics.